Dynamic Aerospace Vehicle Exchange Markup Language (DAVE-ML) Reference

Version 1.9b3 \$Revision: 248 \$

AIAA Modeling and Simulation Technical Committee [ht-tp://www.aiaa.org/portal/index.cfm?GetComm=79&tc=tc]

\$Id: DAVE-ML_ref.xml 248 2007-06-15 19:17:38Z bjax \$

Abstract

This is a draft version of the eventual reference manual for DAVE-ML syntax and markup. DAVE-ML syntax is specified by the DAVEfunc.dtd Document Type Definition file; the version number above refers to the version of the DAVE-func.dtd.

DAVE-ML is an open standard, being developed by an informal team of members of the American Institute of Aeronautics and Astronautics (AIAA). Contact the editor above for more information or comments regarding further refinement of DAVE-ML.

Table of Contents

Changes to this document	3
Changes since version 1.9b2	
Changes since version 1.8b1	5
Changes since version 1.7b1	
Changes since version 1.6b1	7
Changes since version 1.5b3	8
Changes since version 1.5b2	9
Changes since version 1.5b	10
Introduction	10
Purpose	11
Background	11
Existing standards	13
DAVE-ML proposal	14
Supporting technologies	14
Major Elements	14
The DAVEfunc major element	15
Schematic overview of DAVEfunc	18
The header element	19
The variable definition element	22
The breakpoint set definition element	28
The gridded table definition element	29
The ungridded table definition element	32
The function definition element	37
The checkData element	42
Statistical information encoding	46

Dynamic Aerospace Vehicle Exchange Markup Language

Uncertainty modeling examples	. 47
Additional DAVE-ML conventions	. 48
Locus of action of moments	. 48
Decomposition of flight dynamic subsystems	. 48
Date format in DAVE-ML	
Common sign convention notation	
Lots more to identify	
Planned major elements	
Further information	
References	
A. Element references and descriptions	
address	
author	
bounds	
bpRef	
bpVals	
breakpointDef	
breakpointRefs	
calculation	
checkData	
checkInputs	
checkOutputs	
confidenceBound	
contactInfo	
correlatesWith	
correlation	
dataPoint	
dataTable	
DAVEfunc	
dependentVarPts	
dependentVarRef	
description	
documentRef	
extraDocRef	
fileCreationDate	
fileHeader	
fileVersion	
function	
functionCreationDate	
functionDefn	
griddedTable	
griddedTableDef	
griddedTableRef	
independentVarPts	
independentVarRef	. 86
internalValues	
isOutput	. 89
isState	. 90
isStateDeriv	. 91
isStdAIAA	
modificationRecord	
modificationRef	
normalPDF	
provenance	
provenanceRef	. 97
reference	
signal	. 99
signalID	100

signalName	101
signalUnits	102
signalValue	
staticShot	104
tol	105
uncertainty	106
ungridded Table	
ungriddedTableDef	
ungriddedTableRef	109
uniformPDF	110
variableDef	111
variableRef	113

Changes to this document

A list of changes during the course of development of the DAVE-ML Document Type Definition is given in this section.

Changes since version 1.9b2

- Corrected link to [Jackson04] paper.
- Added 'discrete' enumeration selection to 'interpolate' attribute of <independentVarPts> and <independentVarRef> elements at the suggestion of Geoff Brian, DSTO.
- Added section and <variableDef> example on extending the MathML 2 function set with atan2
- Removed all xns attributes from examples
- Amplified that it is a good practice to provide <variableDef>s in sorted sequence

Changes since version 1.8b1

- Added a quadraticSpline enum value to the interpolate attributes of the <independentVarPts> and <independentVarRef> elements in response to a request from Goeff Brian of DSTO; fixed typo in cubicSpline attribute string. Added reference to Wikipedia article on spline interpolation [http://en.wikipedia.org/wiki/Spline_interpolation].
- Added a classification attribute to the <reference> element; added a date attribute to the <modificationRecord> element, per suggestions by Geoff Brian of DSTO.
- Added two-D and three-D ungridded table examples and figures; corrected typo on ungridded table definition syntax (thanks to Dr. Peter Grant of U. Toronto's UTIAS and Geoff Brian of Australia's DSTO).
- Reintroduced <!ENTITY> to include MathML2 DTD (complete) in body of this DTD. This entity definition quietly went away in version 1.6 due to a misunderstanding of proper way to include external DTDs; it is reintroduced to assist validating parsers.

Changes since version 1.7b1

- Renamed docID attribute to refID of the <modificationRecord> so the attribute name is consistent; docID attribute is deprecated but remains for compatibility with older documents.
- Added <correlatesWith> and <correlation> subelements of <uncertainty> element to allow for multiple-dimensioned linear correlation of uncertainty of selected functions and variables.
- Added a new element, <contactInfo>, to replace the single <address> element.
 This format supports multiple ways to indicate the means of contacting the author of a document or reference. <address> is deprecated but is retained for backwards compatibility. This element also replaces the email and xns attributes of <author>.
- Fixed typographical error in <ungriddedTableRef> element: incorrect gtID attributed corrected to utID.
- Allowed multiple <author> elements wherever one was allowed before.
- Added a new tag, <isStdAIAA/>, to indicate a variableDef refers to one of the standard AIAA variables.
- Removed <[un]griddedTable[Ref|Def]> subelements of the <confidenceBound> element since this leads to circular logic.
- Changed SYSTEM ID to reflect new daveml.nasa.gov domain availability.
- Removed e-mail URLs to protect privacy of individual contributors.
- Added a new attribute, interpolate, to the <independentVarPts> element to indicate whether the table interpolation should be linear or cubic spline in the given dimension [modified to include quadratic in version 1.9].
- Added a new tag, <isState/>, to indicate a variableDef refers to a state variable
 in the model.
- Added a new tag, <isStateDeriv/>, to indicate a <variableDef> refers to a state derivative variable in the model.

Changes since version 1.6b1

 $\begin{tabular}{ll} Added < check \verb|Data| > and associated elements. Added < description > subelement to < reference > element. \end{tabular}$

Changes since version 1.5b3

Added <uncertainty> element. Emphasized MathML content markup over presentation markup. Several grammatical and typographical errors fixed; added figure 1. Added ISO 8601 (Dates and Times) reference.

Changes since version 1.5b2

- Added Bill Cleveland (NASA Ames' SimLab) and Brent York (NAVAIR's Manned Flight Simulator) to the acknowledgements section, to thank them for their pioneering initial trials of DAVE-ML.

Realization dawned that there was little difference between <griddedTable> and <griddedTableDef>s but the latter was more flexible (ditto <ungriddedTable> and <ungriddedTableDef>s). By making the gtID and utID attributes "implied" instead of "required," we can use the Def versions in both referenced-table and embedded-table <function>s. Thus the original <griddedTable> and <ungriddedTable> elements have been marked as "Deprecated." They are still supported in this DTD for backwards compatibility but should be avoided in future use; the easiest way to modify older DAVE-ML models would be to rename all <griddedTable>s as <griddedTableDef>s.

Changes since version 1.5b

- Fixed typos (thanks, Bill)!
- Added <fileVersion> element to <fileHeader> element, so each version of a particular DAVEfunc model can be uniquely identified. Format of the version identifier is undefined.
- Added an email attribute to the <author> element. The eXtensible Name Service (xns [http://www.xns.org/pages/xns_ov.html]) standard doesn't appear to be catching on as rapidly as hoped, so a static e-mail link will have to do for now.
- Added a mandatory varID attribute to both <independentVarPts> and <dependentVarPts> so these can be associated with an input and output signal name (<variableDef>), respectively.
- Added an optional <extraDocRef> element to the <modificationRecord> element so more than one document can be associated with each modification event; if only one document needs to be referenced, use of the optional refID in the <modificationRecord> itself will suffice.

Introduction

This document describes the format for DAVE-ML model definition files. DAVE-ML is a proposed standard method for the interchange of aerospace vehicle flight dynamic models. The intent of DAVE-ML is to significantly expedite the process of "rehosting" a simulation model from one facility to another, as well as an improved method to promulgate changes to a particular model to various facilities.

DAVE-ML is based on the eXtensible Markup Language (XML), a World-Wide Web Consortium (W3C) standard. More information on XML is available here.

Many benefits may be derived from application of XML in general, and DAVE-ML in particular, to the exchange of aerospace vehicle data:

- Human-readable, UNICODE text representation of the model
- Unambiguous machine-readable model description, suitable for conversion into programming language or direct import into object-oriented data structures
- The same source file can be used for computer-aided design and real-time piloted simulation
- Based on open, non-proprietary, standards that are language- and facility-independent
- Statistical properties, such as confidence bounds and uncertainty ranges, can be embedded, suitable for Monte Carlo or other statistical analysis of the model
- Compliant with AIAA draft simulation data standards
- Self-contained, complete, archivable data package, including references to reports, windtunnel tests, author contact information, data provenance

Self-documenting and easily convertible to on-line and hardcopy documentation

A more complete discussion on the benefits and design of DAVE-ML can be found at the DAVE-ML web site: http://daveml.nasa.gov [http://daveml.nasa.gov]

Purpose

DAVE-ML is intended to convey an entire flight vehicle dynamic simulation package, as is traditionally done with engineering development and flight training simulations. It is intended to allow a programming language independent representation of the aerodynamic, mass/inertia, landing gear, propulsion, and guidance, navigation and control laws for a particular vehicle.

Traditionally, flight simulation data packages are often a combination of paper documents and data files on magnetic or optical media. This collection of information is very much site-specific, and is often incomplete. Many times, the preparing facility makes assumptions about the knowledge the receiving facility has about the way the preparer's simulation environment is structured; these assumptions are not always true. As a result, the "rehosting" of the dynamic flight model can take weeks if not months as the receiving facility staff gets their hands around the contents and arrangement of the data package, the model structure, the various data formats, and then spends additional time running check cases (if they are lucky enough to have received any) and tracking down small differences in implementations.

There are obvious benefits if this tedious, manual process could be somewhat automated. Often, when a paired set of facilities has exchanged one model, the receipt of another model is much faster, since the receiving facility will probably have built some computer scripts and processes to convert the data (both model and checkcase data).

The purpose of DAVE-ML is to define a common exchange format for this data. The advantage gained is that any simulation facility or laboratory, after having written a DAVE-ML import and/or export script, could automatically receive and/or generate such packages (and updates to those packages) extremely quickly from other DAVE-ML-compliant facilities.

To accomplish this goal, the DAVE-ML project is starting with the bulkiest part of the most aircraft simulation packages: the aerodynamic model. This early version of DAVE-ML can be used to transport a complete aerodynamics model, including descriptions of the aerodynamic build-up equations and the data tables, as well as include references to the documentation about the aerodynamic model and checkcase data. This format also lends itself to any static subsystem model (i.e. one that contains no state vector) such as the mass & inertia model, or a weapons loadout model, or perhaps a navigational database. The only requirement is that model outputs can be unambiguously defined in terms of inputs, with no past history information required.

Background

The idea of a universally-understood flight dynamics data package has been discussed for at least two decades, within the American Institute of Aeronautics and Astronautics (AIAA) technical committees. There have been proposals in the past to standardize on FORTRAN as well as proprietary, vendor-specified modeling packages (including graphical ones). The National Aerospace Plane (NASP) program, under the guidance of Larry Schilling of NASA Dryden, came up with a combination Web- and secure FTP-based system for exchanging NASP subsystem models, as well as a naming convention for variables, file names, and other simulation components. Some simulation standards have been proposed

Dynamic Aerospace Vehicle Exchange Markup Language

by the AIAA and are under active consideration at this writing.

Existing standards

The AIAA has published a Recommended Practice concerning sign conventions, axes systems, and symbolic notation for flight vehicle models [AIAA92].

The AIAA Modeling & Simulation Technical Committee has prepared a draft standard for the exchange of simulation modeling data. This included a methodology for accomplishing the gradual standardization of simulation model components, a mechanism for standardizing variable names within math models, and proposed HDF as the data format. [AIAA01], [AIAA03]

DAVE-ML proposal

In a 2002 AIAA paper, Jackson and Hildreth proposed using XML to exchange flight dynamic models [Jackson02]. This paper gave outlines for how such a standard could be accomplished, and provided a business justification for pursuing such a goal.

This proposal included several key aspects from the draft standard, including allowing use of the AIAA variable name convention, data table schema, and including traceability for each data point back to a referenced document or change order.

In a subsequent paper, Jackson, Hildreth, York and Cleveland [Jackson04] reported on results of a demonstration of using DAVE-ML to transmit two aerodynamic models between simulation facilities, showing the feasibility of the idea.

Supporting technologies

DAVE-ML relies on MathML, version 2.0, as a means to describe mathematical relationships. MathML is a low-level specification for describing mathematics as a basis for machine to machine communication. It is used in DAVE-ML to describe relationships between variables and function tables and may also be used for providing high-quality typeset documentation from the DAVE-ML source files. More information is available at the MathML home web page, found at http://www.w3.org/Math/.

MathML provides a fairly complete set of mathematical functions, including trigonometric, exponential and switching functions. One function that is available in most programming languages and computer-aided design tools, but is missing from MathML 2, is the two-argument arc tangent function which provides a continuous angle calculation by comparing the sine and cosine components of a two-dimensional coordinate set. Thus DAVE-ML provides a means to extend MathML 2 for a small predefined set of functions (currently only the 'atan2' function is supported). Thus, a DAVE-ML compliant processing tool should recognize this extension (which is accomplished using the valid MathML 2 'csymbol' element). See the variable definition element section for a discussion and an example of inserting an extension to MathML 2, the atan2 function, into a DAVE-ML calculation element.

Major Elements

At present, only one major element of DAVE-ML has been defined: the function definition element, or DAVEfunc. DAVEfunc is used to describe static models such as aerodynamic and inertia/mass models, where an internal state is not included.

Other major elements are envisioned to describe dynamic portions of the vehicle model (such as propulsion, alighting gear, control systems, etc.) and check case data. Ultimately DAVE-ML should be capable of describing a complete flight dynamics model with sufficient data to validate the proper implementation thereof.

The DAVEfunc major element

The DAVEfunc element contains both data tables and equations for a particular vehicle subsystem model, for example, the aerodynamic model or the mass/inertia model. A DAVEfunc element is broken into roughly five components: a file header, variable definitions, breakpoint definitions, table definitions, and function definitions. This decomposition reflects common practice in engineering development flight simulation models in which the aerodynamic database is usually captured in multidimensional, linearly interpolated function tables. The input to these tables are usually state variables of the simulation (such as Mach number or angle-of-attack). The outputs from these interpolated tables are combined to represent forces and moments acting on the vehicle due to aerodynamics.

It is possible, using DAVEfunc and MathML elements, to completely define an aerodynamic model without use of function tables (by mathematical combinations of input variables, such as a polynomial model) but this is not yet common in the American flight simulation industry.

A fileHeader element is included to give background and reference data for the represented model.

Variables, or more properly *signals*, are used to route inputs, calculations and outputs through the subsystem model. Each variable is defined with a variableDef element. Variables can be thought of as parameters in a computer program, or signal paths on a block diagram. They can be inputs to the subsystem model, constant values, outputs of the model, and/or the results of intermediate calculations. Variables must be defined for each input and output for any function elements as well as any input or output of the subsystem represented. MathML [http://www.w3.org/Math] *content* markup can be used to define constant, intermediate, or output variables as mathematical combination of constant values, function table outputs, and other variables. MathML *presentation* markup can also be used to define the symbol to use in documentation for each defined variable. Variables also represent the current value of a function (the dependentVariableDef in a function definition) so the output of functions can be used as inputs to other variables or functions.

Breakpoint definitions, captured in breakpointDef elements, consist of a list of monotonically-increasing floating-point values separated by commas. These sets are referenced by "gridded" function table definitions and may be referenced by more than one function definition.

Function table definitions, described by griddedTableDef and ungriddedTableDef elements, generally contain the bulk of data points in an aero model, and typically represent a smooth hypersurface representing the value of some aerodynamic non-dimensional coefficient as a function of one or more vehicle states (typically Mach number, angle of attack, control surface deflection, and/or angular body rates). These function tables can be either "gridded," meaning the function has a value at every intersection of each dimension's breakpoint, or "ungridded," meaning each data point has a specified coordinate location in n-space. The same table can be reused in several functions, such as a left- and right-aileron moment contribution.

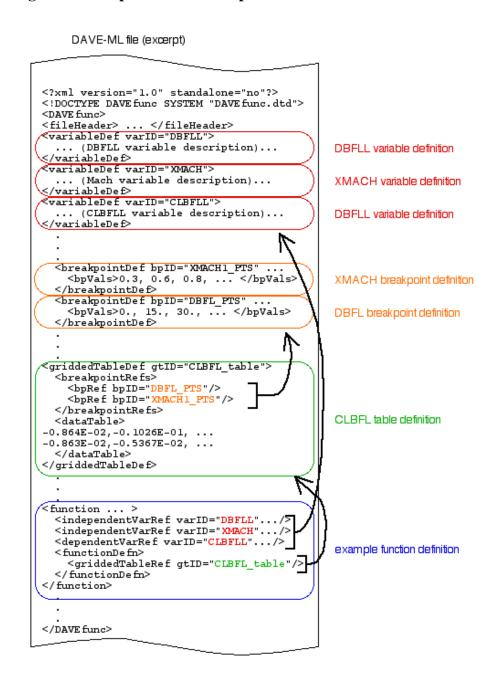
Function definitions (described by function elements) connect breakpoint sets and data tables to define how an output signal (or dependent variable) should vary with one or more input signals (or independent variables). The valid ranges of input signal magnitudes, along with extrapolation requirements for out-of-range inputs, can be defined. There is no limit to the number of independent variables, or function dimensionality, of the function.

Check case data (described by checkData elements) can be included to provide information to automatically verify the proper implementation of the model by the recipient. Multiple check cases can (and should) be specified, as well as optional internal signal values

within the model to assist in debugging an instantiation of the model by the recipient.

Figure 1 contains excerpts from an example model, showing the major parts of a DAVE-ML file.

Figure 1. Excerpts from an example DAVE-ML file



A simpler version of a function is available in which the dependent variable breakpoint values and dependent output values are specified directly inside the function body. This may be preferred for models that do not reuse function or breakpoint data.

A third form of function is to give the gridded table values or ungridded table values inside the function body, but refer to externally defined breakpoint sets. This allows reusability of the breakpoint sets by other functions, but keeps the table data private.

Schematic overview of DAVEfunc

Shown below are schematic overviews of the various elements currently available in DAV-Efunc. Each element is described in detail in appendix A. The following key is used to describe the elements and associated attributes.

The DAVEfunc element has six possible sub-elements:

```
DAVEfunc:
fileHeader
variableDef+
breakpointDef*
griddedTableDef*
ungriddedTableDef*
function*
checkData?
```

DAVEfunc sub-elements:

fileHeader This mandatory element contains information about the origin

and development of this model.

variableDef Each DAVEfunc model must contain at least one signal path (such as a constant output value). Each signal used within the

model must be specified in a separate variableDef.

A signal can have only a single origin (an input block, a calculation, or a function output) but can be used (referenced) more than once as an input to one or more functions, signal calcula-

tions, and/or as a model output.

The variableDefs should appear in calculation order; that is, a variableDef should not appear before the definitions of variables upon which it is dependent. This is good practice since doing so avoids a circular reference. If a variable depends upon the output (dependentVar) of a function it can be assumed that dependence has been met, since functions are

defined later in the DAVEfunc element.

breakpointDef A DAVEfunc model can contain zero, one or more breakpoint

set definitions. These definitions can be shared among several gridded function tables. Breakpoint definitions can appear in

18

any order.

griddedTableDef

A DAVEfunc model can contain zero, one, or more gridded nonlinear function table definitions. Each table must be used by at least one but can be used by more than one function definition if desired for efficiency. Alternatively, some or all functions in a model can specify their tables internally with an embedded griddedTableDef element.

A gridded function table contains dependent values, or data points, corresponding to the value of a function at the intersection of one or more breakpoint sets (one for each dimension of the table). The independent values (coordinates, or breakpoint sets) are not stored within the gridded table definition but are referenced by the parent function. This allows a function table to be supported by more than one set of breakpoint values (such as left and right aileron deflections).

ungriddedTableDef

A DAVEfunc model can contain zero, one, or more ungridded nonlinear function table definitions. Unlike a rectangularly-gridded table, an ungridded table specifies data points as individual sets of independent and dependent values. Each table must be used by at least one but can be used by more than one function definition if necessary for efficiency. Or all functions can retain their tables internally with a ungridded Table element without sharing the table values with other functions.

Ungridded table values are specified as a single (unsorted) list of independent variable (input) values and associated dependent variable (output) values. While the list is not sorted, the order of the independent variable values is important and must match the order given in the using function. Thus, functions that share an ungridded table must have the same ordering of independent variables.

The method of interpolating the ungridded data is not specified.

function

A function ties together breakpoint sets (for gridded-table nonlinear functions), function values (either internally or by reference to table definitions), and the input- and output-variable signal definitions, as shown in figure 1. Functions also include provenance, or background history, of the function data such as wind tunnel test or other source information.

checkData

This optional element contains information allowing the model to be automatically verified after implementation by the receiving party.

An example of each of these sub-elements is described further below. Complete descriptions of each element is given in detail in appendix A.

The header element

The fileHeader element contains information about the source of the data contained within the DAVEfunc major element, including the author, creation date, description, reference information, and a modification history.

```
fileHeader : [name]
        author : name, org, [email]
            contactInfo* :
        fileCreationDate : date
        fileVersion? :
            (version identification, character data)
        description? :
            (description of model, character data)
        reference* : refID, author, title, date, [accession,
href]
            description? :
                (description of reference, character data)
        modificationRecord* : modID, [refID]
            author : name, org, [email]
                address? :
                    (address character data)
                description? :
                    (description of modification, character
data)
            extraDocRef? : refID
```

fileHeader sub-elements:

author	Name, organization, and optional email address of the author
fileCreationDate	Creation date of this file. See the "Additional DAVE-ML conventions" section later in this document for the recommended format.
fileVersion	A string that indicates the version of the document. No convention is specified for the format, but best practices would in-

clude an automated revision number from a configuration control process.

Optional but recommended text description: what does this

description DAVE-ML file represent?

reference A list of zero or more references with a document-unique ID

> (must begin with alpha character), author, title, date, and optional accession and URL of the reference. Can include a de-

scription of the reference.

modificationRecord An optional list of modifications with optional reference

pointers, as well as author information and descriptions for each modification record. These modifications are referred to by individual function tables and/or data points, using the AI-AA modification letter convention. If more than one document is associated with the modification, multiple sub-element extraDocRefs may be used in place of the modificationRe-

cord 's refID attribute.

Example 1. An example of a fileHeader element

```
<!--
                              ============
--> 1
<!-- ===========
                               FILE HEADER
< ! --
                              ==============
-->
  <fileHeader> 2
    <author name="Bruce Jackson" org="NASA Langley Research</pre>
Center email="nospam@nasa.gov">
      <address>MS 132 NASA, Hampton, VA 23681</address>
    </author>
    <fileCreationDate date="2003-03-18"/> 3
    <fileVersion>$Revision: 1.24 $</fileVersion> 4
    <description>
     Version 2.0 aero model for HL-20 lifting body, as
described in
     TM-107580. This aero model was used for HL-20 approach
and
     landing studies at NASA Langley Research Center during
1989-1995
     and for a follow-on study at NASA Johnson Space Center
in 1994
     and NASA Ames Research Center in 2001. This DAVE-ML
version
     created 2003 by Bruce Jackson to demonstrate DAVE-ML.
    </description>
    <reference refID="REF01" 6
        author="Jackson, E. Bruce; Cruz, Christopher I. & and
Ragsdale, W. A."
        title="Real-Time Simulation Model of the HL-20
Lifting Body"
        accession="NASA TM-107580"
        date="1992-07-01"
    />
    <reference refID="REF02"</pre>
        author="Cleveland, William B.
<nospam@mail.arc.nasa.gov>"
        title="Possible Typo in HL20_aero.xml"
        accession="email"
        date="2003-08-19"
    />
    <modificationRecord modID="A" refID="REF02"> 6
      <author name="Bruce Jackson" org="NASA Langley Research</pre>
Center"
        email="nospam@nasa.gov">
        <address>MS 132 NASA, Hampton, VA 23681</address>
      </author>
      <description>
        Revision 1.24: Fixed typo in CLRUDO function
description which
        gave dependent signal name as "CLRUD1." Bill
Cleveland of NASA
        Ames caught this in his xml2ftp script. Also made use
of 1.5b2
        fileHeader fields and changed date formats to comply
with
```

Dynamic Aerospace Vehicle Exchange Markup Language

```
convention.
  </description>
  </modificationRecord>
</fileHeader>
```

- Use of comments makes these big files more readable by humans.
- 2 Start of fileHeader element.
- **3** See the note regarding date format convention below.
- In this example, the revision number is automatically inserted by CVS or RCS, an automated versioning system.
- All documents referenced by notation throughout the file should be described here, in reference elements.
- **6** All modifications made to the contents of this file should be given here for easy reference in separate modificationRecord elements.

The variable definition element

The variableDef element is used to define each constant, parameter, or variable used within or generated by the defined subsystem model. It contains attributes including the variable name (used for documentation), an XML-unique varID identifier (used for automatic code generation), the units of measure of the variable, and optional axis system, sign convention, alias, and symbol declarations. Optional sub-elements include a written text description and a mathematical description, in MathML 2 content markup, of the calculations needed to derive the variable from other variables or function table outputs. An optional sub-element, isOutput, serves to indicate an intermediate calculation that should be brought out to the rest of the simulation. Another optional sub-element, isStdAIAA, indicates the variable name is defined in the AIAA simulation standards document. A final sub-element, uncertainty, captures the statistical properties of a (normally constant) parameter.

There must be a single variableDef for each and every input, output or intermediate constant or variable within the DAVEfunc model.

```
variableDef+ : name, varID, units, [axisSystem, sign,
alias, symbol, initialValue]
    description? :
        (description character data)
    calculation? :
        math (defined in MathML2.0 DTD) :
    isOutput? :
    isStdAIAA? :
    uncertainty? : effect
        (normalPDF : numSigmas | uniformPDF : symmetry )
```

variableDef attributes:

name	A UNICODE name for the variable (may be same as the varID).
varID	An XML-legal name that is unique within the file.
units	The units-of-measure for the signal.

axisSystem An optional indicator of the axis system (body, inertial, etc.)

in which the signal is measured. See Conventions below for

best recommended practice for nomenclature.

sign An optional indicator of which direction is considered positive

(+RWD, +UP, etc.). See the section on Conventions below,

for best recommended practice for abbreviations.

symbol A UNICODE Greek symbol for the signal [to be superseded

with more formal MathML or TeX element in a later release].

initialValue An optional initial value for the parameter. This is normally

specified for constant parameters only.

variableDef sub-elements:

description An optional text description of the variable.

calculation An optional container for the MathML content markup that describes

how this variable is calculated from other variables or function table outputs. This element contains a single math element which is defined in

the MathML 2 markup language [http://www.w3.org/Math].

isOutput This optional element, if present, identifies this variable needs to be

passed as an output. How this is accomplished is up to the implementer. Unless specified by this element, a variable is considered an output only if it is the result of a calculation or function AND is not used elsewhere

in this DAVEfunc model.

isStdAIAA This optional element, if present, signifies that this variable is one of the

standard AIAA simulation variable names that are defined in the (draft) AIAA Simulation Standard Variable Names [AIAA01]. Such identification should make it easier for the importing application to hook up this variable (probably an input or output of the model) to the appropriate im-

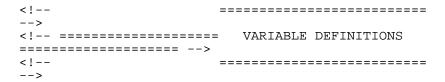
porting facility's signal.

uncertainty This optional element, if present, describes the uncertainty of this para-

meter. See the section on Statistics below for more information about this element. Note that the uncertainty sub-element makes sense only for constant parameters (e.g., those with no calculation ele-

ment but with an initial Value specified.

Example 2. Two examples of variableDef elements defining input signals



```
<!-- ========== -->
      <!-- Input variables -->
      <!-- =========== -->
  <variableDef name="MachNumber"① varID="XMACH"② units=""</pre>
symbol="M">
    <description> 3
       Mach number (dimensionless)
    </description>
  </variableDef>
  <variableDef name="dbfll" varID="DBFLL" units="deg"4</pre>
sign="ted"6
               symbol="δbfll"6>
    <description>
       Lower left body flap deflection, deg, +TED (so
deflections are
       always zero or positive).
    </description>
    <isStdAIAA/>
  </variableDef>
```

- The name attribute is intended for humans to read, perhaps as the signal name in an automated wiring diagram. Note that "MachNumber" is a standard simulation parameter name.
- **2** The varID attribute is intended for the processing application to read. This must be an XML-valid identifier and must be unique within this model.
- The description element may be used in an automated data dictionary entry associated with the name attribute.
- The optional units attribute describes the units of measure of the variable. See the section on Conventions below for a recommended list of units-of-measure abbreviations.
- The optional sign attribute describes the sign convention that applies to this variable. In this case, the lower-left body-flap is positive with trailing-edge-down deflection. See the section on Conventions below for a recommended list of sign abbreviations.
- **6** The optional symbol attribute allows a UNICODE character string that might be used for this variable in a symbols listing.
- The optional isStdAIAA sub-element indicates this signal is one of the predefined standard variables that most simulation facilities define in their equations of motion code. The name attribute should correspond to the standard AIAA parameter name from [AIAA01] or subsequent standards document

In the example above, two input variables are defined: XMACH and DBFLL. These two variables are inputs to a table lookup function shown in example 10 below.

Example 3. A simple local variable

This example defines CRBFLLO which is the "independent variable" output from the table lookup function shown in example 10 below.

Example 4. A more complete example using a calculation element

```
lower left body flap lift buildup -->
  <variableDef name="CLdbfll" varID="CLBFLL" units="">
    <description>
         Lift contribution of lower left body flap deflection
         CLdbfll = CLdbfll_0 + alpha*(CLdbfll_1 +
alpha*(CLdbfll_2
                                + alpha*CLdbfll_3)) 1
    </description>
    <calculation> 2
       <math>
         <apply>
         <plus/>
           <ci>CLBFLL0</ci>
           <apply>
             <times/>
             <ci>ALP</ci>
             <apply>
                <plus/>
                <ci>CLBFLL1</ci>
                <apply>
                  <times/>
                  <ci>ALP</ci>
                  <apply>
                    <plus/>
                    <ci>CLBFLL2</ci>
                    <apply> ①
                       <times/>
                      <ci>ALP</ci>
                       <ci>CLBFLL3</ci>
                    </apply> <!--
                                                 a*c3
                  </apply> <!--
                                          (c2 + a*c3)
                                       a*(c2 + a*c3)
                </apply> <!--
                                                         -->
         </apply> <!-- (c1 + a*(c2 + a*c3)) -->
</apply> <!-- a*(c1 + a*(c2 + a*c3)) -->
</apply> <!-- c0 + a*(c1 + a*(c2 + a*c3)) -->
       </calculation>
  </variableDef>
```

- This FORTRANish equation is simply for human readers and is not parsed by the processing application.
- ② A calculation element always embeds a MATHML-2 math element.
- **3** Each apply tag pair surrounds a math operation (in this example, a plus) operator) and the arguments to that operation (in this case, a variable CLBFLL defined elsewhere is added to the results of the nested apply operation).
- **1** Inner-most apply multiplies variables ALP and CLBFLL3.
- The comments here are useful for humans to understand how the equation is being built up; the processing application doesn't use these comments.

Here the local variable CLBFLL is defined as a calculated quantity, based on several other input or local variables (not shown). Note the description element is used to describe the equation, in FORTRANish human-readable text. The calculation element describes this same equation in MathML 2 content markup syntax; this portion should be used by parsing applications to create either source code, documentation, or run-time calculation structures.

Example 5. An output variable based on another calculation element

```
<!-- ========= -->
      <!-- Output variables -->
      <!-- ========== -->
  <variableDef name="CL" varID="CL" units="" sign="up"</pre>
symbol="CL">
    <description>
        Coefficient of lift
        CL = CLO + CLBFUL + CLBFUR + CLBFLL + CLBFLR +
                   CLWFL + CLWFR + CLRUD + CLGE + CLLG
    </description>
    <calculation>
      <math>
        <apply> \mathbf{0}
          <plus/>
          <ci>CLO</ci>
          <ci>CLBFUL</ci>
          <ci>CLBFUR</ci>
          <ci>CLBFLL</ci>
          <ci>CLBFLR</ci>
          <ci>CLWFL</ci>
          <ci>CLWFR</ci>
          <ci>CLRUD</ci>
          <ci>CLGE</ci>
          <ci>CLLG</ci>
        </apply>
      </calculation>
    <isOutput/> 2
  </variableDef>
```

- Here <apply> simply sums the value of these variables, referenced by their varIDs.
- **2** The isOutput element signifies to the processing application that this variable should be made visible to models external to this DAVEfunc.

This is an example of how an output variable (CL) might be defined from previously calculated local variables (in this case, CL0, CLBFL, etc.).

Example 6. An intermediate variable with a calculation element that uses a DAVE-ML extension (atan2) to the standard MathML function set

```
<!-- ATAN2 example --> 0
      <!-- ========== -->
  <variableDef name="Wind vector roll angle" varID="PHI"</pre>
units="rad">
    <description>
      This encodes the equation PHI = atan2( tan(BETA),
sin(ALPHA) ) where atan2
      is the two-argument arc tangent function from the ANSI
C standard math
      library; the first argument represents the sine
component and the second
      argument is the cosine component.
    </description>
    <calculation>
      <math>
        <apply>
          <csymbol
definitionURL="http://daveml.nasa.gov/function spaces.html#atan2"
                   encoding="text"> 2
            atan2
          </csymbol>
          <apply>
            <tan/>
            <ci>BETA</ci>
                            ❸
          </apply>
          <apply>
            <sin/>
            <ci>ALPHA</ci>
          </apply>
        </apply>
      </calculation>
  </variableDef>
```

- This example shows how to calculate wind roll angle, phi, from angle of attack and angle of sideslip; it comes from the Apollo aero databook [NAA64].
- The csymbol element is provided by MathML 2 as a means to extend the function set of MathML. Only a limited set of extensions given in this Standard are supported but others may be added to the standard in later versions. Note the specific URL that uniquely identifies this function; it is also the address of the documentation of the interpretation of the atan2 function.
- **8** BETA would be the varID of a previously defined variable.
- **4** ALPHA would be the varID of a previously defined variable.

In this example, we demonstrate a means to encode a non-standard MathML 2 math func-

tion, atan2. The atan2 function is used often in C, C++, Java and other modeling languages and has been added to the DAVE-ML standard by use of the MathML csymbol element, specifically provided to allow extension of MathML for cases such as this.

The breakpoint set definition element

The breakpoint set definition element, breakpointDef, is used to define a list of comma-separate values that define the coordinate values along one axis of a gridded linear function value table. It contains a mandatory bpID, a file-unique XML identifier attribute, an optional name and units-of-measure attributes, an optional text description element and the comma-separated list of floating-point values in the bpVals element. This list must be monotonically increasing in value.

```
breakpointDef* : bpID, [name, units]
   description? :
   bpVals :
        (character data of comma-separated breakpoints)
```

breakpointDef attributes:

bpID An XML-legal name that is unique within the file.

name A UNICODE name for the set (may be same as bpID).

units The units-of-measure for the breakpoint values. See the section on Conventions below.

breakpointDef sub-elements:

```
description An optional text description of the breakpoint set.
```

bpVals A comma-separated, monotonically-increasing list of floating-point values.

Example 7. Two examples of breakpointDef elements

- This breakpointDef element describes a Mach breakpoint set uniquely identified as XMACH1 PTS with no associated units of measure.
- **2** The breakpoint values are given as a comma-separated list and must be in monotonically increasing order.

Two breakpoint sets are defined which are used in the function element given below (example 10). Breakpoint sets XMACH1_PTS and DBFL_PTS contain values for Mach and lower body flap deflection, respectively, which are used to look up function values in several gridded function tables; one example is given below in example 7.

The gridded table definition element

The griddedTableDef element defines a multi-dimensional table of values corresponding with the value of an arbitrary function at the intersection of a set of specified independent inputs. The coordinates along each dimension are defined in separate breakpointDef elements that are referenced within this element by bpRefs, one for each dimension.

The data contained within the data table definition are a comma-separated set of floating-point values. This list of values represents a multidimensional array whose size is inferred from the length of each breakpoint vector. For example, a two-dimensional table that is a function of an eight-element Mach breakpoint set and a ten-element angle-of-attack breakpoint set is expected to contain 80 comma-separated values.

By convention, the breakpointRefs are listed in order such that the last breakpoint set varies most rapidly in the associated data table listing.

An optional uncertainty element may be provided that represents the statistical variation in the values presented. See the section on Statistics below for more information about this element.

```
griddedTableDef* : [gtID, name, units]
  description? :
      (description character data)
  provenance? :
      author : name, org, [email]
      address? :
            (address character data)
      functionCreationDate :
            (date in YYYY-MM-DD format, character data)
      documentRef* : docID
      modificationRef* : modID

breakpointRefs :
      bpRef+ : bpID
```

Dynamic Aerospace Vehicle Exchange Markup Language

```
uncertainty? : effect
     (normalPDF : numSigmas | uniformPDF : symmetry )
dataTable
     (character data)
```

griddedTableDef attributes:

gtID An XML-legal name that is unique within the file.

name A UNICODE name for the table (may be same as gtID).

units The units-of-measure for the table's output signal. See the section on Conventions below.

griddedTableDef sub-elements:

description The optional description element allows the author to describe the

data contained within this griddedTable.

provenance The optional provenance element allows the author to describe the

source and history of the data within this griddedTable.

breakpointRefs The mandatory breakpointRefs element contains separate

bpRef elements, each pointing to a separately-defined break-pointDef. Thus, the independent coordinates associated with this function table are defined elsewhere and only a reference is given here. The order of appearance of the bpRefs is important; see the

text above.

uncertainty This optional element, if present, describes the uncertainty of this

parameter. See the section on Statistics below for more information

about this element.

dataTable The numeric values of the function at the function vertices specified

by the breakpoint sets are contained within this element, in a single comma-separated list. Parsing this list and storing it in the appropriate array representation is up to the implementor. By convention, the

last breakpoint value increases most rapidly.

Example 8. An example of a griddedTableDef element

```
4
    ovenance>
      <author name="Bruce Jackson" org="NASA Langley Research</pre>
Center" email="e.b.jackson@larc.nasa.gov"/>
      <functionCreationDate date="2003-01-31"/>
      <documentRef docID="REF01"/>
    <breakpointRefs> 6
      <bpRef bpID="DBFL PTS"/>
      <bpRef bpID="XMACH1 PTS"/>
    </breakpointRefs>
    <dataTable> <!-- last breakpoint changes most rapidly -->
<!-- CLBFLO POINTS -->
<!-- DBFL =
                   0.0
                             -->
 0.00000E+00 , 0.00000E+00 , 0.00000E+00 , 0.00000E+00 ,
0.00000E+00 ,
 0.00000E+00 , 0.00000E+00 , 0.00000E+00 , 0.00000E+00 ,
0.00000E+00 ,
0.00000E+00 , 0.00000E+00 , 0.00000E+00 ,
<!-- DBFL =
                  15.0
                             --> 0
-0.86429E-02 ,-0.10256E-01 ,-0.11189E-01 ,-0.12121E-01
,-0.13520E-01 ,
-0.86299E-02 ,-0.53679E-02 , 0.76757E-02 , 0.11300E-01 ,
0.62992E-02,
 0.51902E-02 , 0.38813E-02 , 0.37366E-02 ,
<!-- DBFL =
                  30.0
                             -->
 0.22251E-01 , 0.26405E-01 , 0.28805E-01 , 0.31206E-01 ,
0.34806E-01 ,
0.31321E-01 , 0.28996E-01 , 0.19698E-01 , 0.18808E-01 ,
0.12755E-01 ,
 0.10804E-01 , 0.98493E-02 , 0.83719E-02 ,
<!-- DBFL =
                  45.0
 0.29416E-01 , 0.34907E-01 , 0.38080E-01 , 0.41254E-01 ,
0.46014E-01 ,
 0.42215E-01 , 0.39681E-01 , 0.29547E-01 , 0.28211E-01 ,
0.19132E-01,
0.16206E-01 , 0.14774E-01 , 0.12558E-01 ,
<!-- DBFL =
                  60.0
 0.63779E-01 , 0.75685E-01 , 0.82566E-01 , 0.89446E-01 ,
0.99767E-01 ,
 0.85587E-01 , 0.76127E-01 , 0.38301E-01 , 0.36569E-01 ,
0.24800E-01 ,
 0.21007E-01 , 0.19151E-01 , 0.16278E-01
    </dataTable>
  </griddedTableDef>
```

- Comments are a good idea for human readers
- name is used for documentation purposes; gtID is intended for automatic wiring (autocode) tools.
- **1** Descriptions are a good idea whenever possible Here we explain the contents of the function represented by the data points.
- provenance is the story of the origin of the data.
- These bpRefs are in the same order as the table is wrapped (see text above) and must be reflected in the referencing function in the same order. In this example, the referencing function must list the independentVarRefs such that the signal that represents delta body flap (DBFL) must precede the reference to the signal that represents Mach number (XMACH).
- **6** The points listed within the dataTable element are given as if the last bpRef varies most rapidly. See the discussion above.
- Embedded comments are a good idea.

This non-linear function table is used by a subsequent function in example 9 to specify an output value based on two inputs values - body flap deflection and Mach number. This table is defined outside of a function element because this particular function table is used by two functions - one for the left lower body flap and one for the right lower body flap; thus, their actual independent (input) variable values might be different at.

The ungridded table definition element

The ungriddedTableDef element defines a set of non-orthogonal data points, along with their independent values (coordinates), corresponding with the dependent value of an arbitrary function.

A 'non-orthogonal' data set, as opposed to a gridded or 'orthogonal' data set, means that the independent values are not laid out in an orthogonal grid. This form must be used if the dependent coordinates in any table dimension cannot be expressed by a single monotonically-increasing vector.

See the examples below for two instances of ungridded data.

An optional uncertainty element may be provided that represents the statistical variation in the values presented. See the section on Statistics below for more information about this element.

```
ungriddedTableDef* : [utID, name, units]
  description? :
      (description character data)
provenance? :
      author : name, org, [email]
          address? :
            (address character data)
      functionCreationDate :
            (date in YYYY-MM-DD format, character data)
      documentRef* : docID
      modificationRef* : modID
uncertainty? : effect
      (normalPDF : numSigmas | uniformPDF : symmetry )
dataPoint+ :
```

ungriddedTableDef attributes:

```
\verb"utID" A mandatory XML-legal name that is unique within the file
```

name An optional UNICODE name for the table (may be same as gtID.

units Optional units-of-measure for the table's output signal.

ungriddedTableDef sub-elements:

description The optional description element allows the author to describe the data contained within this ungriddedTable.

provenance The optional provenance element allows the author to describe the

source and history of the data within this ungriddedTable.

uncertainty This optional element, if present, describes the uncertainty of this para-

meter. See the section on Statistics below for more information about

this element.

 ${\tt dataPoint} \qquad {\tt One \ or \ more \ sets \ of \ coordinate \ and \ output \ numeric \ values \ of \ the \ function}$

at various locations within it's input space. This element includes one coordinate for each function input variable. Parsing this information into a usable interpolative function is up to the implementor. By convention, the coordinates are listed in the same order that they appear in the using

function.

Example 9. An example of an ungriddedTableDef element, encoding the data shown in figure 2.

Note that in this example, the Mach breakpoints are orthogonally spaced while the angle of attack breakpoints are not; this is still an 'ungridded' table since at least one independent variable has non-orthogonal spacing.

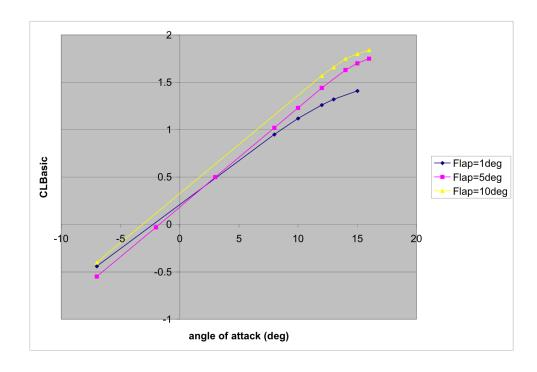
```
<ungriddedTableDef name="CLBASIC as function of flap angle</pre>
and angle of
        attack" utID="CLBAlfaFlap_Table" units="ND">
   <description>
     CL basic as a function of flap angle and angle of
attack. Note the alpha
     used in this table is with respect to the wing design
plane (in degrees).
     Flap is in degrees as well.
   </description>
   ovenance>
     <author name="Peter Grant" org="UTIAS"/>
     <functionCreationDate date="2006-11-01"/>
     <documentRef refID="PRG1" />
   </provenance>
   <!--For ungridded tables you provide a list of
dataPoints--> 2
        <dataPoint> 1.0 -5.00 -0.44 <!-- alfawdp, flap,</pre>
CLB--></dataPoint> 3
        <dataPoint> 1.0   10.00   0.95 <!-- alfawdp, flap,</pre>
CLB--></dataPoint>
        <dataPoint> 1.0
                         12.00
                                1.12 <!-- alfawdp, flap,
CLB--></dataPoint>
                                1.26 <!-- alfawdp, flap,
        <dataPoint> 1.0
                         14.00
CLB--></dataPoint>
                         15.00
                                1.32 <!-- alfawdp, flap,
        <dataPoint> 1.0
CLB--></dataPoint>
        <dataPoint> 1.0
                         17.00 1.41 <!-- alfawdp, flap,
CLB--></dataPoint>
        <dataPoint> 5.0 -5.00
                               -0.55 <!-- alfawdp, flap,
CLB--></dataPoint>
                               -0.03 <!-- alfawdp, flap,
        <dataPoint> 5.0
                         0.00
CLB--></dataPoint>
                                 0.50 <!-- alfawdp, flap,
        <dataPoint> 5.0
                         5.00
```

```
CLB--></dataPoint>
        <dataPoint> 5.0
                         10.00
                                 1.02 <!-- alfawdp, flap,
CLB--></dataPoint>
                                 1.23 <!-- alfawdp, flap,
        <dataPoint> 5.0
                         12.00
CLB--></dataPoint>
                         14.00
                                 1.44 <!-- alfawdp, flap,
        <dataPoint> 5.0
CLB--></dataPoint>
        <dataPoint> 5.0
                         16.00
                                 1.63 <!-- alfawdp, flap,
CLB--></dataPoint>
                                 1.70 <!-- alfawdp, flap,
        <dataPoint> 5.0
                         17.00
CLB--></dataPoint>
                                1.75 <!-- alfawdp, flap,
        <dataPoint> 5.0 18.00
CLB--></dataPoint>
        <dataPoint> 10.0 -5.00 -0.40 <!-- alfawdp, flap,</pre>
CLB--></dataPoint>
        <dataPoint> 10.0 14.00
                                 1.57 <!-- alfawdp, flap,
CLB--></dataPoint>
        <dataPoint> 10.0 15.00
                                1.66 <!-- alfawdp, flap,
CLB--></dataPoint>
        <dataPoint> 10.0 16.00
                                 1.75 <!-- alfawdp, flap,
CLB--></dataPoint>
        <dataPoint> 10.0 17.00
                                 1.80 <!-- alfawdp, flap,
CLB--></dataPoint>
        <dataPoint> 10.0 18.00
                                 1.84 <!-- alfawdp, flap,
CLB--></dataPoint>
```

- </ungriddedTableDef>
- **1** Example courtesy of Dr. Peter Grant, U. Toronto
- **2** Comments are ALWAYS a good idea for human readers
- **3** For a two-dimensional table such as this one, data points give two columns of independent breakpoint values and third column of function value at those breakpoints.

This two-dimensional function table is an example provided by Dr. Peter Grant of the University of Toronto. Such a table definition would be used in a subsequent function to describe how an output variable would be defined based on two independent input variables. The function table doesn't indicate which input and output variables are represented; this information is supplied by the function element later so that a single function table can be reused by multiple functions.

Figure 2. The two-dimensional lift function given in example 8



Example 10. An excerpt from a sample aero model giving an example of a three-dimensional ungriddedTableDef element, encoding the data shown in figure 3.

In this example, the dependent coordinates all vary in each dimension.

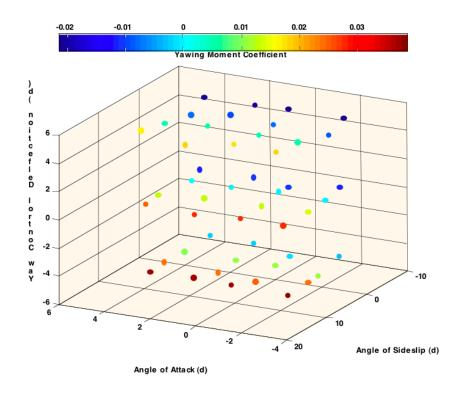
```
<!-- Three-D Table Definition Example -->
    <ungriddedTableDef name="yawMomentCoefficientTable1"</pre>
units="ND" utID="yawMomentCoefficientTable1">
      <dataPoint> -1.8330592 -5.3490387 -4.7258599
-0.00350641</dataPoint>
      <dataPoint> -1.9302179 -4.9698462 0.2798654
-0.0120538</dataPoint>
      <dataPoint> -2.1213095 -5.0383145 5.2146443
-0.0207089</dataPoint>
      <dataPoint> 0.2522004 -4.9587161 -5.2312860
-0.000882368</dataPoint>
      <dataPoint> 0.3368831 -5.0797159 -0.3370540
-0.0111846</dataPoint>
      <dataPoint> 0.2987289 -4.9691198 5.2868938
-0.0208758</dataPoint>
      <dataPoint> 1.8858257 -5.2077654 -4.7313074
-0.00219842</dataPoint>
      <dataPoint> 1.8031083 -4.7072954 0.0541231
-0.0111726</dataPoint>
      <dataPoint> 1.7773659 -5.0317988 5.1507477
-0.0208074</dataPoint>
      <dataPoint> 3.8104785 -5.2982162 -4.7152852
-0.00225906</dataPoint>
```

```
<dataPoint> 4.2631596 -5.1695257 -0.1343410
-0.0116563</dataPoint>
       <dataPoint> 4.0470946 -5.2541017 5.0686926
-0.0215506</dataPoint>
       <dataPoint> -1.8882611 0.2422452 -5.1959304
0.0113462</dataPoint>
       <dataPoint> -2.1796091 0.0542085 0.2454711
-0.000253915</dataPoint>
       <dataPoint> -2.2699103 -0.3146657 4.8638859
-0.00875431</dataPoint>
       <dataPoint> 0.0148579 0.1095599 -4.9639500
0.0105144</dataPoint>
       <dataPoint> -0.1214591 -0.0047960 0.2788827
-0.000487753</dataPoint>
       <dataPoint> 0.0610233  0.2029588  5.0831767
-0.00816086</dataPoint>
       <dataPoint> 1.7593356 -0.0149007 -5.0494446
0.0106762</dataPoint>
       <dataPoint> 1.9717048 -0.0870861 0.0763833
-0.000332616</dataPoint>
       <dataPoint> 2.0228263 -0.2962294 5.1777078
-0.0093807</dataPoint>
       <dataPoint> 4.0567507 -0.2948622 -5.1002243
0.010196</dataPoint>
       <dataPoint> 3.6534822  0.2163747  0.1369900
0.000312733</dataPoint>
       <dataPoint> 3.6848003  0.0884533  4.8214805
-0.00809437</dataPoint>
       <dataPoint> -2.3347682 5.2288720 -4.7193014
0.02453</dataPoint>
       <dataPoint> -2.3060350 4.9652745 0.2324610
0.0133447</dataPoint>
       <dataPoint> -1.8675176 5.0754646 5.1169942
0.00556052</dataPoint>
       <dataPoint> 0.0004379 5.1220145 -5.2734993
0.0250468</dataPoint>
       <dataPoint> -0.1977035 4.7462188 0.0664495
0.0124083</dataPoint>
       <dataPoint> -0.1467742 5.0470092 5.1806131
0.00475277</dataPoint>
       <dataPoint> 1.6599338  4.9352809  -5.1210532
0.0242646</dataPoint>
       <dataPoint> 2.2719825  4.8865093  0.0315210
0.0125658</dataPoint>
       <dataPoint> 2.0406858 5.3253471 5.2880688
0.00491779</dataPoint>
       <dataPoint> 4.0179983 5.0826426 -4.9597629
0.0243518</dataPoint>
       <dataPoint> 4.2863811  4.8806558  -0.2877697
0.0128886</dataPoint>
       <dataPoint> 3.9289361 5.2246849 4.9758705
0.00471241</dataPoint>
       <dataPoint> -2.2809763 9.9844584 -4.8800790
0.0386951</dataPoint>
       <dataPoint> -2.0733070 9.9204337 0.0241722
0.027546</dataPoint>
       <dataPoint> -1.7624546 9.9153493 5.1985794
0.0188357</dataPoint>
       <dataPoint> 0.2279962 9.8962508 -4.7811258
0.0375762</dataPoint>
       <dataPoint> -0.2800363 10.3004593 0.1413907
0.028144</dataPoint>
       <dataPoint> 0.0828562 9.9008011 5.2962722
0.0179398</dataPoint>
       <dataPoint> 1.8262230  10.0939436 -4.6710211
```

```
0.037712</dataPoint>
                              10.1556398 -0.1307093
       <dataPoint> 1.7762123
0.0278079</dataPoint>
       <dataPoint> 2.2258599
                              9.8009720
                                         4.6721747
0.018244</dataPoint>
       <dataPoint> 3.7892651
                              9.8017197
                                         -4.8026383
0.0368199</dataPoint>
       <dataPoint> 4.0150716
                              9.6815531
                                          -0.0630955
0.0252014</dataPoint>
       <dataPoint> 4.1677953
                              9.8754433 5.1776223
0.0164312</dataPoint>
     </ungriddedTableDef>
```

• Example courtesy of Mr. Geoff Brian, DSTO

Figure 3. The three-dimensional function given in example 9



The function definition element

The function element connects breakpoint sets (for gridded tables), independent variables, and data tables to their respective output variable.

```
function* : name
   description? :
   provenance? :
      author : name, org, [email]
```

```
address?
                     (address character data)
            functionCreationDate :
            extraDocRef* : docID
            modificationRef* : modID
        EITHER
          independentVarPts+ : varID, [name, units, sign,
extrapolate, interpolate]
              (input values as character data)
          dependentVarPts : varID, [name, units, sign]
              (output values as character data)
        ÓR
          independentVarRef+ : varID, [min, max, extrapolate,
interpolate]
          dependentVarRef : varID
          functionDefn : [name]
              CHOICE OF
                CHOICE OF
                  griddedTableRef : gtID
                OR
                  griddedTableDef : [name]
                    breakpointRefs
                        bpRef+ : bpID
                    confidenceBound? : value
                    dataTable
                         (gridded data table as character
data)
              ÓR
                CHOICE OF
                  ungriddedTableRef : utID
                  ungriddedTableDef : [name]
                    confidenceBound? : value
                        dataPoint+
                         (coordinate/value sets as character
data)
              }
        }
```

function attributes:

name A UNICODE name for the function.

function sub-elements:

description

The optional description element allows the author to describe the data contained within this function.

provenance

The optional provenance element allows the author to describe the source and history of the data within this function.

independentVarPts

If the author chooses, [he|she] can express a linearly-interpolated functions by specifying the independent (breakpoint) values sets as one or more independentVarPts which are comma-separated, monotonically increasing floating-point coordinate values corresponding to the dependentVarPts given next. In the case of multiple dimensions, more than one independentVarPts must be specified, one for each dimension. The mandatory varID attribute is used to connect each independentVarPts with an input variable.

An optional 'interpolate' attribute specifies the preference for using linear, quadratic, or cubic relaxed splines for calculating dependent values when the independent arguments are in between specified values. When not specified, the expectation would be a linear spline interpolation between points. The performance of interpolation of various orders is left up to the processing application. More information on relaxed spline interpolation may be found in [wiki01].

dependentVarPts

This element goes along with the previous element to specify a function table. Only one dependentVarPts may be specified. If the function is multidimensional, the convention is the last breakpoint dimension changes most rapidly in this commaseparated list of floating-point output values. The mandatory varID attribute is used to connect this table's output to an output variable.

independentVarRef

One or more of these elements refer to separately-defined variableDefs. For multidimensional tables, the order of specification is important and must match the order in which breakpoints are specified or the order of coordinates in ungridded table coordinate/value sets.

An optional 'interpolate' attribute specifies the preference for using linear, quadratic, or cubic relaxed splines for calculating dependent values when the independent arguments are in between specified values. When not specified, the expectation would be a linear spline interpolation between points. The performance of interpolation of various orders is left up to the processing application. More information on relaxed spline interpolation may be found in [wiki01].

 ${\tt dependentVarRef}$

One dependentVarRef must be specified to connect the output of this function to a particular variableDef.

functionDefn

This element identifies either a separately-specified data table definition or specifies a private table, either gridded or ungridded.

griddedTableRef

If not defining a simple function table, the author may use this element to point to a separately-specified griddedTableDef element.

griddedTable

As an alternative to reutilization of a previously defined table, this element may be used to define a private output gridded table. See the writeup on griddedTableDef for more information. [Deprecated: use of this element is discouraged and will not be supported in future DAVE-ML versions. Use a griddedTableDef instead.]

ungriddedTableRef

If not using a simple function table, the author may use this element to point to separately-specified ungriddedTableDef element.

ungriddedTable

As an alternative to reuse of a previously defined table, this element may be used to define a private output ungridded table. See the writeup on ungriddedTableDef for more information. [Deprecated: use of this element is discouraged and will not be supported in future DAVE-ML versions. Use an griddedTableDef instead.]

Example 11. An example of a function which refers to a previously defined griddedTableDef

```
<!-- Lower left body flap functions -->
     <function name="CLBFLL0">
   <description>
     Lower left body flap lookup function for lift,
polynomial constant term.
   </description>
   <independentVarRef varID="DBFLL" min="0.0" max="60."</pre>
extrapolate="neither"/> 0
   <independentVarRef varID="XMACH" min="0.3" max="4.0"</pre>
extrapolate="neither"/>
   -dependentVarRef varID="CLBFLL0"/> 2
   <functionDefn name="CLBFL0 fn">
     <griddedTableRef gtID="CLBFL0_table"/> 
   </functionDefn>
 </function>
```

- The independent variables must be given in the order of least-rapidly-changing to most-rapidly-changing values in the function table. The processing application needs to pay attention to the extrapolate attribute, which details how to treat a variable whose value exceeds the stated limits on input.
- **2** The dependent variable (XML name CLBFLL0) is the output variable for this function. CLBFLL0 must have been declared previously with a variableDef element.
- **3** This is a reference to the previously declared griddedTableDef.

This example ties the input variables DBFLL and XMACH into output variable CLBFLLO through a function called CLBFLO_fn, which is represented by the linear interpolation of the gridded table defined by the CLBFLO_table griddedTableDef (see example 7 above).

Example 12. A function that has an internal table

```
<!-- ========= -->
      <!-- Rudder functions -->
      <!-- ========= -->
<!-- The rudder functions are only used once, so their table
    definitions are internal to the function definition.
--> 0
  <function name="CLRUD0">
    <description>
       Rudder contribution to lift coefficient,
       polynomial multiplier for constant term.
    </description>
    ovenance> ②
      <author name="Bruce Jackson" org="NASA Langley Research</pre>
Center" email="e.b.jackson@larc.nasa.gov"/>
      <functionCreationDate date="2003-01-31"/>
      <documentRef docID="REF01"/>
    <independentVarRef varID="abs_rud" min="0.0" max="15."</pre>
extrapolate="neither"/>
    <independentVarRef varID="XMACH" min="0.3" max="4.0"</pre>
extrapolate="neither"/>
    <dependentVarRef varID="CLRUD0"/>
    <functionDefn name="CLRUD0 fn">
      <griddedTableDef name="CLRUD0_table"> 3
       <breakpointRefs>
         <bpRef bpID="DRUD_PTS"/>
         <bpRef bpID="XMACH1_PTS"/>
       </breakpointRefs>
       <dataTable> <!-- last breakpoint changes most rapidly</pre>
<!-- CLRUDO POINTS
<!-- RUD =
                    -->
            0.0
 0.00000E+00 , 0.00000E+00 , 0.00000E+00 , 0.00000E+00 ,
0.00000E+00
 0.00000E+00 , 0.00000E+00 , 0.00000E+00 , 0.00000E+00 ,
0.00000E+00
0.00000E+00 , 0.00000E+00 , 0.00000E+00 , <!-- RUD = 15.0 -->
-0.13646E-01 , 0.26486E-01 , 0.16977E-01 ,-0.16891E-01 ,
0.10682E-01 ,
 0.75071E-02 , 0.53891E-02 , -0.30802E-02 , -0.59013E-02
,-0.95733E-02 ,
0.00000E+00 , 0.00000E+00 , 0.00000E+00 ,
           30.0
<!-- RUD =
-0.12709E-02 , 0.52971E-01 , 0.33953E-01 ,-0.33782E-01 ,
</dataTable>
     </griddedTable>
    </functionDefn>
  </function>
```

- This comment helps humans understand the reason for an embedded table.
- **2** The provenance element is required by the AIAA standard.
- This example has an embedded gridded table.

In this example, the function CLRUD0 returns, in the variable CLRUD0, the value of function CLRUD0_fn represented by gridded table CLRUD0_table. The inputs to the function are abs_rud and XMACH which are used to normalize breakpoint sets DRUD_PTS and XMACH1_PTS respectively. The input variables are limited between 0.0 to 15.0 and 0.3 to 4.0, respectively.

Example 13. A simple one-dimensional function

- **1** Breakpoints in angle-of-attack are listed here.
- Values of cl are given, corresponding to the angle-of-attack breakpoints given previously.

The checkData element

The checkData element contains an input/output vector pair (and optionally a dump of internal values) for the encoded model to assist in verification and debugging of the implementation.

```
checkData:
    staticShot* : name [refID]
        checkInputs :
            signal* :
                signalName
                [signalUnits]
                signalValue
        [ internalValues :
            signal* :
                signalID
                signalValue ]
        checkOutputs :
            signal* :
                signalName
                 [signalUnits]
                signalValue
                tol
```

checkData sub-elements:

staticShot One or more check case data sets

checkInputs A vector of input variables & values

internalValues A vector of internal signal values [optional]

checkOutputs A vector of output variables, including values & required matching tolerances

Example 14. An example of a checkcase data set for a simple model

```
<checkData>
  <staticShot name="Nominal" refID="NOTE1"> 0
    <checkInputs>
      <signal> 3
        <signalName>True_Airspeed_f_p_s</signalName>
        <signalUnits>ft/sec</signalUnits>
        <signalValue> 300.000</signalValue>
      </signal>
      <signal>
        <signalName>Angle_of_Attack_deg</signalName>
        <signalUnits>deg</signalUnits>
                        5.000</signalValue>
        <signalValue>
      </signal>
      <signal>
        <signalName>s_Body_Pitch_Rate_rad_p_s</signalName>
        <signalUnits>rad/sec</signalUnits>
                        0.000</signalValue>
        <siqnalValue>
      </signal>
      <signal>
        <signalName>delta elevator</signalName>
        <signalUnits>deg</signalUnits>
        <signalValue>
                        0.000</signalValue>
      </signal>
      <siqnal>
        <signalName>Xcg</signalName>
        <siqnalUnits>fract</siqnalUnits>
        <signalValue> 0.250</signalValue>
      </signal>
    </checkInputs>
   <checkOutputs> 0
      <signal> 6
        <signalName>CX</signalName>
        <signalValue>-0.0040000000000</signalValue>
        <tol>0.000001</tol>
      </signal>
      <signal>
        <signalName>CZ</signalName>
        <signalValue>-0.4160000000000</signalValue>
        <tol>0.000001</tol>
      </signal>
      <signal>
        <signalName>CLM</signalName>
        <signalValue>-0.0466000000000</signalValue>
        <tol>0.000001</tol>
      </signal>
    </checkOutputs>
  </staticShot>
  <staticShot name="Positive pitch rate"> 6
    <checkInputs>
```

Dynamic Aerospace Vehicle Exchange Markup Language

- This first check case refers to a note given in the file header; this is useful to document the source of the check case values.
- **2** The checkInputs element defines the input variable values, by variable name, as well as units (so they can be verified).
- **8** Multiple variable values are given, constituting the input "vector."
- The checkOutputs element defines output variable values corresponding to the input vector.
- Note the included tolerance value, within which the output values must match the checkcase data values.
- Multiple check cases may be specified; this one differs from the previous checkcase due to an increase in the pitching rate input.

Example 15. A second checkData example with internal Values specified

```
<checkData>
  <staticShot name="Skewed inputs">
    <checkInputs>
      <signal>
        <signalName>True_Airspeed_f_p_s</signalName>
        <signalUnits>ft/sec</signalUnits>\
        <signalValue> 300.000</signalValue>
      </signal>
      <signal>
        <signalName>Angle_of_Attack_deg</signalName>
        <signalUnits>deg</signalUnits>
        <signalValue> 16.200</signalValue>
      </signal>
      <signal>
        <signalName>s_Body_Pitch_Rate_rad_p_s</signalName>
        <signalUnits>rad/sec</signalUnits>
        <signalValue> -0.760</signalValue>
        </signal>
      <signal>
        <signalName>delta elevator</signalName>
        <signalUnits>deg</signalUnits>
        <siqnalValue>
                        4.567</signalValue>
      </signal>
      <signal>
        <signalName>Xcg</signalName>
        <signalUnits>fract</signalUnits>
        <signalValue>
                        0.123</signalValue>
      </signal>
```

```
</checkInputs>
    <internalValues> 0
      <siqnal>
        <signalID>vt</signalID>
        <signalValue>300.0</signalValue>
      </signal>
      <siqnal>
        <signalID>alpha</signalID>
        <signalValue>16.2</signalValue>
      </signal>
      <signal>
        <signalID>q</signalID>
        <signalValue>-0.76</signalValue>
      </signal>
               (similar internal values omitted)
    </internalValues>
    <checkOutputs>
      <signal>
        <signalName>CX</signalName>
        <signalValue> 0.04794994533333</signalValue>
        <tol>0.000001</tol>
      </signal>
      <signal>
        <signalName>CZ</signalName>
        <signalValue>-0.72934852554344</signalValue>
        <tol>>0.000001</tol>
      </signal>
      <signal>
        <signalName>CLM</signalName>
        <signalValue>-0.10638585796503</signalValue>
        <tol>0.000001</tol>
      </signal>
    </checkOutputs>
  </staticShot>
</checkData>
```

• A dump of all model-defined variable values is included in this example to aide in debugging the implementation by the recipient.

Statistical information encoding

Statistical measures of variation of certain parameters and functions can be embedded in a DAVE-ML model. This information is captured in a uncertainty element, which can be referenced by variableDef, griddedTableDef and ungriddedTableDef elements.

Uncertainty in the value of a parameter or function is given in one of two ways, depending on the appropriate probability distribution function (PDF): as a Gaussian or normal distribution (bell curve) or as a uniform (evenly spread) distribution. One of these distributions is selected by including either a normalPDF or a uniformPDF element within the uncertainty element.

Linear correlation between the randomness of two or more variables or functions can be specified. Although the correlation between parameters do not have a dependency direction (that is, the statistical uncertainty of either parameter is specified in terms of the other one so the calculation order doesn't matter) correlation is customarily specified as a dependency of one random variable on the value of another random variable. correlatesWith identifies variables or functions whose uncertainty 'depends' on the current value of this variable or parameter; the correlation subelement specifies the correlation coefficient and identifies the (previously calculated) random variable or function on which the correlation depends.

These correlation subelements only apply to normal (Gaussian) probability distribution functions.

Each of these distribution description elements contain additional information, as described below.

uncertainty attributes:

effect Indicates, by choice of four enumerated values, how the uncertainty is modeled: as an additive, multiplicative, or percentage variation about the nominal value, or an specific number (absolute).

uncertainty sub-elements:

normalPDF If present, the uncertainty in the parameter value has a probability distribution that is Gaussian (bell-shaped). A single parameter representing the additive (+/- some value), percentage (+/- some %) of variation from the

nominal value in terms of 1, 2, 3, or more standard deviations (sigmas) is specified. Note here multiplicative and absolute bounds don't make much sense.

uniformPDF

If present, the uncertainty in the parameter or function value has a uniform likelihood of taking on any value between symmetric or asymmetric boundaries, which are specified in terms of additive (either +/-x or +x/-y), multiplicative, percentage, or absolute variations. The specified range of values must bracket the nominal value. For this element, the bounds subelement may contain one or two values in which case the boundaries are symmetric or asymmetric.

Uncertainty modeling examples

TBD

Additional DAVE-ML conventions

To facilitate the interpretation of DAVE-ML packages, the following conventions are proposed. Failure to follow any of these should be noted prominently in the data files and any cover documentation.

Locus of action of moments

It is recommended that all force and moments be considered to act around a defined reference point, given in aircraft coordinates. It is further recommended that all subsystem models (aerodynamic, propulsive, alighting gear) provide total forces & moments about this reference point and leave the transfer of moments to the center of mass to the equations of motion.

Decomposition of flight dynamic subsystems

It is recommended that a vehicle's flight dynamic reactions be modeled, at least at the highest level, as aerodynamic, propulsive, and landing/arresting/launch gear models. This is common practice in most aircraft simulation environments we've seen.

Date format in DAVE-ML

The recommended way of representing dates in DAVE-ML documentation, especially date attribute and creation date elements, is numerically in the order YYYY-MM-DD. Thus, July 15, 2003 is given as 2003-07-15. This is to conform to ISO-8601 regarding date and time formats.

Common sign convention notation

The following list of sign convention notation is recommended for adoption. Note the sign convention for most quantities is already fixed by the AIAA Recommended Practice [AI-AA92], so this is actually a list of abbreviations for typical sign conventions:

Common DAVE-ML sign convention notation

Acronym: +AFT Meaning: Positive aft Acronym: +ANR

Meaning: Positive aircraft nose right

Acronym: +ANU

Meaning: Positive aircraft nose up

Acronym: +CWFN

Meaning: Positive clockwise from north

Acronym: +DN

Meaning: Positive down

Acronym: +E

Meaning: Positive eastward

Acronym: +FWD

Meaning: Positive forward **Acronym:** +LFT

Meaning: Positive left **Acronym:** +N

Acronym: +N

Meaning: Positive northward

Acronym: +OUT

Meaning: Positive outward

Acronym: +POS

Meaning: Always positive

Acronym: +RCL

Meaning: Positive right of centerline

Acronym: +RT

Meaning: Positive right **Acronym:** +RWD

Meaning: Positive right wing down

Acronym: +TED

Meaning: Positive trailing edge down

Acronym: +TEL

Meaning: Positive trailing edge left

Acronym: +THR

Meaning: Positive beyond threshold

Acronym: +UP
Meaning: Positive up

Lots more to identify

[FIXME: more conventions are lurking]

...like how to define units-of-measure notation

Planned major elements

Additional major elements will have to be defined to support the goal of rapid exchange of simulation models, including

- Validation check case definitions & data files
- Dynamic elements

Further information

Further information, background, the latest DAVEfunc.dtd and example models of some aircraft data packages can be found at the DAVE-ML web site: http://daveml.nasa.gov

The editors would like to acknowledge the contributions, encouragement and helpful suggestions from Jon Berndt (Jacobs Sverdrup), Brent York (Indra), Bill Cleveland (NASA Ames), Geoff Brian (DSTO), J. Dana McMinn (NASA Langley) and Peter Grant (UTIAS).

References

- [Jackson04]: Jackson, E. Bruce; Hildreth, Bruce L.; York, Brent W.; and Cleveland, Williams: Evaluation of a Candidate Flight Dynamics Model Simulation Standard Exchange Format [http://dscb.larc.nasa.gov/DCBStaff/ebj/Papers/aiaa-04-5038-DAVEdemo1.pdf] . AIAA 2004-5038, presented at the AIAA Modeling and Simulation Technologies Conference, 17 August 2004, Providence, Rhode Island.
- [Jackson02]: Jackson, E. Bruce; and Hildreth, Bruce L.: Flight Dynamic Model Exchange using XML [http://techreports.larc.nasa.gov/ltrs/PDF/2002/aiaa/NASA-aiaa-2002-4482.pdf] . AIAA 2002-4482, presented at the AIAA Modeling and Simulation Technology Conference, 5 August 2002, Monterey, California.
- [AIAA92]: American Institute of Aeronautics and Astronautics: American National Standard: Recommended Practice for Atmospheric and Space Flight Vehicle Coordinate Systems. ANSI/AIAA R-004-1992
- [AIAA01] : AIAA Flight Simulation Technical Committee: "Standard Simulation Variable Names [http://daveml.nasa.gov/AIAA_stds/SimParNames_May_2007_v2.pdf]", Draft, May 2007
- [AIAA03]: AIAA Modeling and Simulation Technical Committee: "Standards for the Exchange of Simulation Modeling Data [http://daveml.nasa.gov/AIAA_stds/SimDataExchange_Jan2003.pdf] ", Preliminary Draft, Jan 2003
- [ISO8601]: International Organization for Standards: "Data elements and interchange formats Information interchange Representation of dates and times [http://www.iso.ch/iso/en/CatalogueDetailPage.CatalogueDetail?CSNUMBER=40874&ICS1=1 &ICS2=140&ICS3=30] "ISO 8601:2000, 2000
- [NAA64]: North American Aviation: Aerodynamic Data Manual for Project Apollo SID 64-174C, 1964
- [wiki01]: Combined wisdom of the Internet: "http://wikipedia.org/wiki/Spline interpolation: "Spline

Interpolation" [http://en.wikipedia.org/wiki/Spline_interpolation] "Cited 2006

A. Element references and descriptions

address — Street address or other contact information of an author [Deprecated.]

Content model

address :
 (#PCDATA)

Attributes

NON

Possible parents

author

Allowable children

NONE

Future plans for this element

This element has been subsumed by the contactInfo element below.

author — Gives name and contact information for originating party of the associated data

Content model

```
author : name, org, [xns], [email]
          (address* | contactInfo*)
```

Attributes

```
name - the name of the author or last modifier of the associated element's data
org - the author's organization

xns (optional) - the eXtensible Name Service identifier for the author [Deprecated]
email (optional) - the e-mail address for the primary author [Deprecated]
```

Description

author includes alternate means of identifying author using XNS or normal e-mail/address. The address subelement is to be replaced with the more complete contactInfo subelement.

Possible parents

fileHeader modificationRecord provenance

Allowable children

address contactInfo

Future plans for this element

Both the xns and email attributes are deprecated and will be removed. XNS was a proposed internet technology (eXtensible Name Service) to reduce spam that didn't catch on. It is replaced with the 'iname' subelement as a single means to identify an individual or corporation in lieu of typical (and quickly dated) e-mail, phone, or address information. The author element itself is deprecated and should be replaced with the contactInfo element

bounds — Describes limits or standard deviations of statistical uncertainties

Content model

```
bounds :
     (dataTable | variableDef | variableRef)*
```

Attributes

NON

E

Description

This element contains some description of the statistical limits to the values the citing parameter element might take on. This can be in the form of a scalar value, a[n] [un]griddedTableRef reference to an existing table definition, or a private [un]griddedTableDef, or a private table. In the case of formal table references or definitions, these tables define their own dependency, independent of the underlying random variable (whose nominal value is probably specified in a parent table definition). In the more common instance, this element will either be a scalar constant value or a simple table, whose dimensions must match the parent nominal function table and whose independent variables are identical to the nominal table. It is also possible that this limit be determined by an independent variable.

Possible parents

normalPDF uniformPDF

Allowable children

dataTable variableDef variableRef

bpRef — Reference to a breakpoint list

Content model

bpRef : bpID
 EMPTY

Attributes

bpID - the internal XML identifier for a breakpoint set definition

Description

The bpRef element provides references to breakpoint lists so breakpoints can be defined separately from, and reused by, several data tables.

Possible parents

breakpointRefs

Allowable children

bpVals — String of comma-separated values of breakpoints

Content model

```
bpVals :
          (#PCDATA)
```

Attributes

NON

Description

bpVals is a set of breakpoints; that is, a set of independent variable values associated with one dimension of a gridded table of data. An example would be the Mach or angle-of-attack values that define the coordinates of each data point in a two-dimensional coefficient value table.

Possible parents

breakpointDef

Allowable children

breakpointDef — Defines breakpoint sets to be used in model

Content model

```
breakpointDef : [name], bpID, [units]
          (description?, bpVals)
```

Attributes

```
name (optional) - the name of the breakpoint set

bpID - the internal, document-unique XMLname for the breakpoint set

units (optional) - the units of measure for the breakpoint set
```

Description

A breakpointDef is where gridded table breakpoints are given. Since these are separate from function data, may be reused.

Possible parents

DAVEfunc

Allowable children

description bpVals

breakpointRefs — Reference to a breakpoint definition

Content model

breakpointRefs :
 bpRef+

Attributes

NON

E

Description

The breakpointRefs elements tie the independent variable names for the function to specific breakpoint values defined earlier.

Possible parents

griddedTableDef
griddedTable

Allowable children

bpRef

calculation — Used to delimit a MathML v2 calculation

Content model

```
calculation : xmlns:mathml2
    math [14]
```

Attributes

xmlns:mathml2

Description

Optional calculation element is MathML 2 content markup describing how the signal is calculated.

Possible parents

variableDef

Allowable children

math [14]

checkData — Gives verification data for encoded model.

Content model

Attributes

NON

Description

This top-level element is the placeholder for verification data of various forms. It will include static check cases, trim shots, and dynamic check case information. The checkData element may contain information about the history of the checkData information.

Possible parents

DAVEfunc

Allowable children

provenance
provenanceRef
staticShot

checkInputs — Lists input values for check case

Content model

checkInputs :
 signal+

Attributes

NON

Description

Specifies the contents of the input vector for the given check case.

Possible parents

staticShot

Allowable children

signal

 ${\tt checkOutputs--Lists\ output\ values\ for\ check\ case}$

Content model

checkOutputs :
 signal+

Attributes

NON

Description

Specifies the contents of the output vector for the given check case.

Possible parents

staticShot

Allowable children

signal

confidenceBound — Defines the confidence in a function

Content model

confidenceBound : value
 EMPTY

Attributes

value - percent confidence (like 95%) in the function

Description

The confidenceBound element is used to declare the confidence interval associated with the data table. This is a placeholder and will be removed in a future version of DAVE-ML.

Possible parents

griddedTable
ungriddedTable

Allowable children

NONE

Future plans for this element

Deprecated. Used only in deprecated [un]griddedTable elements. Use uncertainty element instead.

contactInfo — Provides multiple contact information associated with an author or agency

Content model

```
contactInfo : [contactInfoType], [contactLocation]
    (#PCDATA)
```

Attributes

contactInfoType (optional) - Indicates type of information being conveyed (enumerated)

- address
- phone
- fax
- email
- iname
- web

contactLocation (optional) - Indicates which location is identified. Default is professional. (enumerated)

- professional
- personal
- mobile

Description

Used to provide contact information about an author. Use contactInfoType to differentiate what information is being conveyed, and contactLocation to denote location of the address.

Possible parents

author

Allowable children

 $\verb|correlates With ---| Identifies other functions or variables whose uncertainty correlates with our random value$

Content model

correlatesWith : varID
 EMPTY

Attributes

varID - Identifies the variable or function output that will depend on this function or variable's randomness

Description

When present, this element indicates the parent function or variable is correlated with the referenced other function or variable in a linear sense. This alerts the application that the random number used to calculate this function or variable's immediate value will be used to calculate another function of variable's value.

Possible parents

normalPDF

Allowable children

correlation — Indicates the linear correlation of this function or variable's randomness with a previously computed random variable

Content model

```
correlation : varID, corrCoef
    EMPTY
```

Attributes

varID - Identifies the variable or function output that helps determine the value of this random variable or function.

corrCoef -

Description

When present, this element indicates the parent function or variable is correlated with the referenced other function or variable in a linear sense, and gives the correlation coefficient for determining this function's random value based upon the correlating function(s) random value.

Possible parents

normalPDF

Allowable children

dataPoint — Defines each point of an ungridded table

Content model

```
dataPoint : [modID]
    (#PCDATA)
```

Attributes

modID (optional) - the internal XML identifier for a modification record

Description

The dataPoint element is used by ungridded tables to list the values of independent variables that are associated with each value of dependent variable. For example: <dataPoint> 0.1, -4.0, 0.2 < !- Mach, alpha, CL -> </dataPoint> <dataPoint> 0.1, 0.0, 0.6 < !- Mach, alpha CL -> </dataPoint> Each data point may have associated with it a modification tag to document the genesis of that particular point. No requirement on ordering of independent variables is implied. Since this is a ungridded table, the intepreting application is required to handle what may be unsorted data.

Possible parents

ungriddedTableDef ungriddedTable

Allowable children

dataTable — Lists the values of a table of function or uncertainty data

Content model

dataTable :
 (#PCDATA)

Attributes

NON

Description

The dataTable element is used by gridded tables where the indep. variable values are implied by breakpoint sets. Thus, the data embedded between the dataTable element tags is expected to be sorted ASCII values of the gridded table, wherein the last independent variable listed in the function header varies most rapidly. Values are comma or whitespace separated values. A dataTable element can also be used in an uncertainty element to provide duplicate uncertainty bound values.

Possible parents

griddedTableDef
griddedTable
bounds

Allowable children

DAVEfunc — Root level element

Content model

```
DAVEfunc :
(fileHeader, variableDef+, breakpointDef*,
griddedTableDef*, ungriddedTableDef*, function*, checkData*)
```

Attributes

NON

Description

Root element is DAVEfunc, composed of a file header element followed by 1 or more variable definitions and 0 or more break point definitions, gridded or ungridded table definitions, and function elements.

Possible parents

NONE - ROOT ELEMENT

Allowable children

fileHeader variableDef breakpointDef griddedTableDef ungriddedTableDef function checkData

dependentVarPts — Defines output breakpoint values

Content model

```
dependentVarPts : varID, [name], [units], [sign]
    (#PCDATA)
```

Attributes

```
varID - the XML identifier of the output signal this table should drive

name (optional) - the name of the function's dependent variable output signal

units (optional) - the units of measure for the dependent variable

sign (optional) - the sign convention for the dependent variable
```

Description

A dependentVarPts element is a simple of function values and contains a mandatory varID as well as optional name, units, and sign convention attributes. Data points are arranged as single vector with last-specified breakpoint values changing most frequently. Note that the number of dependent values must equal the product of the number of independent values for this simple, gridded, realization. This element is used for simple functions that don't share breakpoint or table values with other functions.

Possible parents

function

Allowable children

dependentVarRef — Identifies the signal to be associated with the output of a function

Content model

dependentVarRef : varID

Attributes

varID - the internal XML identifier for the output signal

Description

A dependentVarRef ties the output of a function to a signal name defined previously in a variable definition.

Possible parents

function

Allowable children

description — Verbal description of an entity

Content model

description :
 (#PCDATA)

Attributes

NON

Description

optional description is free-form text describing something.

Possible parents

fileHeader
variableDef
breakpointDef
griddedTableDef
ungriddedTableDef
function
reference
modificationRecord
provenance

Allowable children

documentRef — Reference to an external document

Content model

```
documentRef : [docID], refID
    EMPTY
```

Attributes

```
docID (optional) - the internal XML identifier of a reference definition element

refID - the internal XML identifier of a reference definition element
```

Possible parents

provenance

Allowable children

NONE

Future plans for this element

The 'docID' attribute is deprecated; it has been renamed 'refID' to match it's use in the 'reference' element. This attribute will be removed in a future version of DAVE-ML.

extraDocRef — Allows multiple documents to be associated with a single modification event

Content model

extraDocRef : refID
 EMPTY

Attributes

refID - If an extraDocRef is used, the refID attribute is required.

Description

A single modification event may have more than one documented reference. This element can be used in place of the refID attribute in a modificationRecord to record more than one refIDs, pointing to the referenced document.

Possible parents

modificationRecord

Allowable children

fileCreationDate — Gives date of creation of entity

Content model

fileCreationDate : date

Attributes

date - The date of the file, in ISO 8601 (YYYY-MM-DD) format

Description

fileCreationDate is simply a string with a date in it. We follow ISO 8601 and use dates like "2004-01-02" to refer to January 2, 2004.

Possible parents

fileHeader

Allowable children

fileHeader — States source and purpose of file

Content model

```
fileHeader : [name]
     (author+, fileCreationDate, fileVersion?, description?,
reference*, modificationRecord*, provenance*)
```

Attributes

name (optional) - the name of the file

Description

The header element requires at least one author, a creation date and a version indicator; optional content are description, references and mod records.

Possible parents

DAVEfunc

Allowable children

author fileCreationDate fileVersion description reference modificationRecord provenance

fileVersion — Indicates the version of the document

Content model

fileVersion :
 (#PCDATA)

Attributes

NON

Description

This is a string describing, in some arbitrary text, the version identifier for this function description.

Possible parents

fileHeader

Allowable children

function — Defines a function by combining independent variables, breakpoints, and tables.

Content model

Attributes

name - the name of this function

Description

Each function has optional description, optional provenance, and either a simple input/out-put values or references to more complete (possible multiple) input, output, and function data elements.

Possible parents

DAVEfunc

Allowable children

description provenance provenanceRef independentVarPts dependentVarPts independentVarRef dependentVarRef functionDefn

functionCreationDate — Date of creation of a function table

Content model

functionCreationDate : date
 EMPTY

Attributes

date - the creation date of the function, in ISO 8601 (YYYY-MM-DD) format

Possible parents

provenance

Allowable children

functionDefn — Defines a function by associating a table with other information

Content model

```
functionDefn : [name]
    (griddedTableRef | griddedTableDef | griddedTable |
ungriddedTableRef | ungriddedTableDef | ungriddedTable)
```

Attributes

name (optional) - the name of this function definition

Description

A functionDefn defines how function is represented in one of two possible ways: gridded (implies breakpoints), or ungridded (with explicit independent values for each point).

Possible parents

function

Allowable children

griddedTableRef griddedTableDef griddedTable ungriddedTableRef ungriddedTableDef ungriddedTable

griddedTable — Definition of a gridded table; associates breakpoint data with table data.

Content model

Attributes

name (optional) - the name of the gridded table being defined

Possible parents

functionDefn

Allowable children

breakpointRefs
confidenceBound
dataTable

Future plans for this element

Deprecated. Use griddedTableDef instead.

griddedTableDef — Defines an orthogonally-gridded table of data points

Content model

Attributes

```
name (optional) - the name of the gridded table
gtID (optional) - an internal, document-unique XMLname for the table
units (optional) - units of measure for the table values
```

Description

A griddedTableDef contains points arranged in an orthogonal (but multi-dimensional) array, where the independent variables are defined by separate breakpoint vectors. This table definition is specified separately from the actual function declaration and requires an XML identifier attribute so that it may be used by multiple functions. The table data point values are specified as comma-separated values in floating-point notation (0.93638E-06) in a single long sequence as if the table had been unraveled with the last-specified dimension changing most rapidly. Line breaks are to be ignored. Comments may be embedded in the table to promote [human] readability.

Possible parents

DAVEfunc functionDefn

Allowable children

description provenance provenanceRef breakpointRefs uncertainty dataTable

 ${\tt griddedTableRef} - {\tt Reference} \ to \ a \ {\tt gridded} \ table \ {\tt definition}$

Content model

griddedTableRef : gtID
EMPTY

Attributes

gtID - the internal XML identifier of a gridded table definition

Possible parents

functionDefn

Allowable children

independentVarPts — Simple definition of independent breakpoints

Content model

```
independentVarPts : varID, [name], [units], [sign],
[extrapolate], [interpolate]
    (#PCDATA)
```

Attributes

varID	- the XML id of the input signal corresponding to this independent variable
name	(optional) - the name of the function's independent variable input signal
units	(optional) - the units of measure for the independent variable
sign	(optional) - the sign convention for the independent variable
extrapolate	(optional) - extrapolation flags for IV out-of-bounds (enumerated)
	• neither
	• min
	• max
	• both
interpolate	(optional) - Interpolation flags for independent variable (enumerated)
	• discrete
	• linear
	• quadraticSpline

Description

An independentVarPts element is a simple list of breakpoints and contains a mandatory var-ID identifier as well as optional name, units, and sign convention attributes. An optional extrapolate attribute describes how to extrapolate the output value when the input value exceeds specified values. An optional interpolate attribute indicates how to perform the interpolation within the table (using discrete [or stairstep], linear, cubic or quadratic splines). This element is used for simple functions that don't share breakpoint or table values with other functions.

Possible parents

• cubicSpline

function

Allowable children

independentVarRef — References a predefined signal as an input to a function

Content model

Attributes

varID	- the internal XML identifier for the input signal
min	(optional) - the allowable lower limit for the input signal
max	(optional) - the allowable upper limit for the input signal
extrapolate	(optional) - extrapolation flags for IV out-of-bounds (enumerated)
	• neither
	• min
	• max
	• both
interpolate	(optional) - Interpolation flags for independent variable (enumerated)
	• discrete
	• linear
	• quadraticSpline
	• cubicSpline

Description

An independentVarRef more fully describes the input mapping of the function by pointing to a separate breakpoint definition element. An optional extrapolate attribute describes how to extrapolate the output value when the input value exceeds specified values. An optional interpolate attribute indicates how to perform the interpolation within the table (using discrete [or stairstep], linear, quadratic or cubic splines). This allows common breakpoint values for many tables.

Possible parents

function

Allowable children

internalValues — An optional dump of internal model values for debugging checkcases.

Content model

internalValues : signal+

Attributes

NON

Description

Provides a set of all internal variable values to assist in debugging recalcitrant implementations of DAVE-ML import tools.

Possible parents

staticShot

Allowable children

signal

isOutput — Flag to identify non-obvious output signals from model

Content model

isOutput : EMPTY

Attributes

NON

Description

Optional isOutput element signals a variable that should be forced to be an output, even if it is used as an input elsewhere. Otherwise, using program should assume a signal defined with no calculation is an input; a signal defined with a calculation but not used elsewhere is an output; and a signal defined as a calculation and used subsequently in the model is an internal signal.

Possible parents

variableDef

Allowable children

isState — Flag to identify a state variable within a dynamic model

Content model

isState :
 EMPTY

Attributes

NON

Description

Option is State element identifies this variable as a state variable in a dynamic model; this tells the implementation that this is the output of an integrator (for continuous models) or a discretely updated state (for discrete models).

Possible parents

variableDef

Allowable children

isStateDeriv — Flag to identify a state derivative within a dynamic model

Content model

isStateDeriv :
 EMPTY

Attributes

NON

Description

Option isStateDeriv element identifies this variable as a state derivative variable in a dynamic model; this tells the implementation that this is the output of an integrator (for continous models only).

Possible parents

variableDef

Allowable children

isStdAIAA — Flag to identify standard AIAA simulation variable

Content model

isStdAIAA : EMPTY

Attributes

NON

Description

Optional isStdAIAA element identifies this variable is one of the [draft] standard AIAA variable names which should be recognizable exterior to this module, e.g. AngleOfAttack_deg. This flag should assist importing tools determine when an input or output should match a facility-provided signal name without requiring further information.

Possible parents

variableDef

Allowable children

 ${\tt modificationRecord}$ — To associate a reference single letter with a modification event

Content model

Attributes

```
    a single letter used to identify all modified data associated with this modification record
    the date of the modification, in ISO 8601 (YYYY-MM-DD) format
    refID (optional) - an optional document reference for this modification
```

Description

A modificationRecord associates a single letter (such as modification "A") with modification author(s), address, and any optional external reference documents, in keeping with the AIAA draft standard.

Possible parents

fileHeader

Allowable children

author description extraDocRef

modificationRef — Reference to associated modification information

Content model

modificationRef : modID
EMPTY

Attributes

modID - the internal XML identifier of a modification definition

Possible parents

provenance

Allowable children

normalPDF — Defines a normal (Gaussian) probability density function

Content model

Attributes

numSigmas - Indicates how many standard deviations is represented by the uncertainty values given later. Integer value > 0.

Description

In a normally distributed random variable, a symmetrical distribution of given standard deviation is assumed about the nominal value (which is given elsewhere in the parent element). The correlatesWith subelement references other functions or variables that have a linear correlation to the current parameter or function. The correlation subelement specifies the correlation coefficient and references the other function or variable whose random value helps determine the value of this parameter.

Possible parents

uncertainty

Allowable children

bounds correlatesWith correlation

provenance — Describes origin or history of the associated information

Content model

```
provenance : [provID]
          (author+, functionCreationDate, documentRef*,
modificationRef*, description?)
```

Attributes

provID (optional) - This optional attribute allows provenance info to be cited elsewhere.

Description

optional provenance describes history or source of data and includes author, date, and zero or more references to documents and modification records.

Possible parents

fileHeader variableDef griddedTableDef ungriddedTableDef function checkData

Allowable children

author functionCreationDate documentRef modificationRef description

provenanceRef — References a previously defined data provenance description.

Content model

provenanceRef : provID
 EMPTY

Attributes

provID - the internal XML identifier for the previously defined provenance

Description

When the provenance of a set of several data is identical, the first provenance element may be given a provID and referenced by later data elements as a space-saving measure.

Possible parents

variableDef griddedTableDef ungriddedTableDef function checkData

Allowable children

reference — Describes an external document

Content model

```
reference : xmlns:xlink, xlink:type, refID, author,
title, [classification], [accession], date, [xlink:href]
    description?
```

Attributes

xmlns:xlink
xlink:type

refID - an internal, document-unique, XML identifier for this reference

definition

author - the name of the author of the reference

title - the title of the referenced document

classification (optional) - the security classification of the document

accession (optional) - the accession number (ISBN or organization report

number) of the document

date $\,$ - the date of the document, in ISO 8601 (YYYY-MM-DD) format

xlink:href (optional) - an optional URL to an on-line copy of the document

Description

A reference element associates an external document with an ID making use of XLink semantics.

Possible parents

fileHeader

Allowable children

description

signal — Documents an internal DAVE-ML signal (value, units, etc.)

Content model

Attributes

NON

Description

This element is used to document the name, ID, value, tolerance, and units of measure for checkcases. When used with checkInputs or checkOutputs, the signalName subelement must be present (since check cases are viewed from "outside" the model); when used in an internalValues element, the signalID subelement should be used to identify the signal by ID (which is the model-unique internal reference for each signal). When used in a checkOutputs vector, the tol element must be present.

Possible parents

checkInputs
internalValues
checkOutputs

Allowable children

signalName signalUnits signalID signalValue tol

signalID — Gives the XML-valid, model-unique identifier of a varDef

Content model

signalID :
 (#PCDATA)

Attributes

NON

Description

Used inside a checkCase element to specify the input or output varID

Possible parents

signal

Allowable children

signalName — Gives the external name of an input or output signal

Content model

```
signalName :
    (#PCDATA)
```

Attributes

NON

Description

Used inside a checkCase element to specify the input or output variable name

Possible parents

signal

Allowable children

signalUnits — Gives the unit-of-measure of an input or output variable

Content model

signalUnits :
 (#PCDATA)

Attributes

NON

Е

Description

Used inside a checkCase element to specify the units-of-measure for an input or output variable, for verification of proper implementation of a model.

Possible parents

signal

Allowable children

signalValue — Gives the value of a checkcase signal/variable

Content model

```
signalValue :
          (#PCDATA)
```

Attributes

NON

Description

Used inside a checkCase element to give the current value of an internal signal or input/output variable, for verification of proper implementation of a model.

Possible parents

signal

Allowable children

staticShot — Used to check the validity of the model once instantiated by the receiving facility or tool.

Content model

```
staticShot : name, [refID]
     (checkInputs, internalValues?, checkOutputs)
```

Attributes

```
name refID (optional) - points to a reference given in the file header
```

Description

Contains a description of the inputs and outputs, and possibly internal values, of a DAVE-ML model in a particular instant of time.

Possible parents

checkData

Allowable children

checkInputs
internalValues
checkOutputs

tol — Specifies the tolerance of value matching for model verification

Content model

```
tol :
    (#PCDATA)
```

Attributes

NON

Description

This element specifies the allowable tolerance of error in an output value such that the model can be considered verified. It is assumed all uncertainty is removed in performing the model calculations.

Possible parents

signal

Allowable children

uncertainty — Describes statistical uncertainty bounds and any correlations for a parameter or function table.

Content model

```
uncertainty : effect
          (normalPDF | uniformPDF)
```

Attributes

effect - Indicates how uncertainty bounds are interpreted (enumerated)

- additive
- multiplicative
- percentage
- absolute

Description

This optional element is used in function and parameter definitions to describe statistical variance in the possible value of that function or parameter value. Only Gaussian (normal) or uniform distributions of continuous random variable distribution functions are supported.

Possible parents

variableDef griddedTableDef ungriddedTableDef

Allowable children

normalPDF uniformPDF

ungriddedTable — Definition of an ungridded set of function data

Content model

```
ungriddedTable : [name]
     (confidenceBound?, dataPoint+)
```

Attributes

name (optional) - the name of the ungridded table being defined

Possible parents

functionDefn

Allowable children

confidenceBound
dataPoint

Future plans for this element

Deprecated. Use ungriddedTableDef instead.

ungriddedTableDef — Defines a table of data, each with independent coordinates

Content model

Attributes

```
name (optional) - the name of the ungridded table

utID (optional) - an internal, document-unique XML name for the gridded table

units (optional) - the units of measure for the table values
```

Description

An ungriddedTableDef contains points that are not in an orthogonal grid pattern; thus, the independent variable coordinates are specified for each dependent variable value. This table definition is specified separately from the actual function declaration and requires an XML identifier attribute so that it may be used by multiple functions.

Possible parents

DAVEfunc functionDefn

Allowable children

description provenance provenanceRef uncertainty dataPoint

 $\verb"ungridded Table Ref -- Reference" to an ungridded table$

Content model

ungriddedTableRef : utID
 EMPTY

Attributes

 $\verb"utID" - the internal XML identifier of a ungridded table definition$

Possible parents

functionDefn

Allowable children

uniformPDF — Defines a uniform (constant) probability density function

Content model

uniformPDF : symmetric
 bounds+

Attributes

symmetric - Indicates whether the boundaries are symmetric (+/-x) or asymmetric (+x to -y). (enumerated)

- yes
- no

Description

In a uniformly distributed random variable, the value of the parameter has equal likelihood of assuming any value within the (possibly asymmetric) bounds, which must bracket the nominal value (which is given elsewhere in the parent element).

Possible parents

uncertainty

Allowable children

bounds

variableDef — Defines signals used in DAVE-ML model

Content model

Attributes

name - the name of the signal being defined

varID - an internal, document-unique XML name for the signal

units - the units of the signal

axisSystem (optional) - the axis in which the signal is measured

sign (optional) - the sign convention for the signal, if any

alias (optional) - possible alias name (facility specific) for the signal

symbol (optional) - UNICODE symbol for the signal

initialValue (optional) - an initial and possibly constant numeric value for the signal

Description

variableDef elements provide wiring information - that is, they identify the input and output signals used by these function blocks. They also provide MathML content markup to indicate any calculation required to arrive at the value of the variable, using other variables as inputs. The variable definition can include statistical information regarding the uncertainty of the values which it might take on, when measured after any calculation is performed. Information about the reason for inclusion or change to this element can be included in an optional provenance subelement.

Possible parents

DAVEfunc bounds

Allowable children

description provenance provenanceRef

Dynamic Aerospace Vehicle Exchange Markup Language

calculation isOutput isState isStateDeriv isStdAIAA uncertainty

variableRef — Reference to a variable definition

Content model

variableRef : varID

Attributes

varID - the internal XML identifier of a previous variable definition

Possible parents

bounds

Allowable children